

LTBRZ3-C-R-20 | DATASHEET

LED bar light with integrated driving electronics, 300 mm length, continuous, red 630 nm, 20° lens





Integrated constant current driving electronics

Daisy-chain option Easily connect up to 6 lights together.

Wide selection 295x25 mm active area. Available in red, white, green blue and Infrared

5-pin M12 connector

Compact lightweight design with reduced thickness (33 mm)

The LTBRZ3 series consists of high intensity LED bar lights with integrated constant current driving electronics that can be used in a wide variety of general purpose machine vision applications both as front lights or as backlights.

SPECIFICATIONS

Lighting specifications

0 01				
Illumination area width	(mm)	295		
Illumination area height	(mm)	25		
Emission angle	(°) 20			
Number of LEDs	12			
Light color, peak wavelength		red, 630 nm		
Spectral FWHM	(nm)	20.0		
Illuminance ¹	(klux)	n.a.		
Irradiance ¹	(W/m ²)	-		
Diffuser		yes		
Polarization film		no		

Electrical specifications

Supply voltage ²	(V)	(V) 24		
Peak power consumption	(W) 18			
Operating mode	Continuous			
Daisy chain		no		
Max continuous current	(A)	0.750		
Max pulse current	(A)	-		
Minimum Ton	(µs)	1000		
Maximum Ton	(ms)	-		
Max duty cycle	(%)	100		
Input connector		M12, 5 pins, male		
Output connector		-		
Cables ³		CBLT014, CBLT015		

Mechanical specifications

Width	(mm)	307
Height	(mm)	66
Thickness	(mm)	33
Mass	(g)	400
Clamping system		4x M5 threaded holes

Environment

Operating temperature	(°C)	0-40
Storage temperature	(°C)	0-50
Operating relative humidity	(%)	20-85, non condensing
IP rating		IP40
Installation		Indoor use only

Eye safety

Risk gr	oup (C	EI EN 6	52471:	2010)	Exe	mpt

¹ Measured at 200 mm for models with lenses. Measured at emitting surface for backlight models.

² Tolerance \pm 5 %

³ Not included. Must be ordered separately

COMPATIBLE PRODUCTS

Full list of compatible products available here.

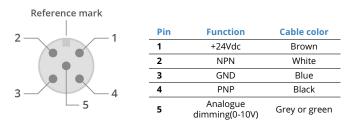


A wide selection of innovative machine vision components.

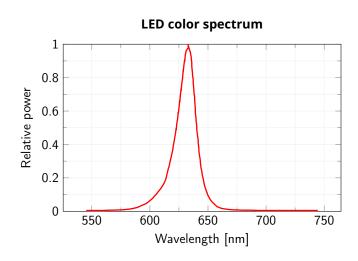
All product specifications and data are subject to change without notice to improve reliability, functionality, design or other. Photos and pictures are for illustration purposes only. Data are reported by design, actual lens performance may vary due to manufacturing tolerances.



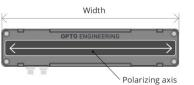
INPUT CONNECTOR PINOUT



Device side

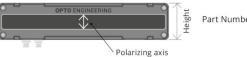


OPTIONAL POLARIZING SHEETS



Part Number: LTBRZ3-x-y-w-**PH**-e

PV with vertical linear polarizer. Polarizing axis parallel to the active area height.



Part Number:LTBRZ3-x-y-w-**PV**-e

PH with horizontal linear polarizer. Polarizing axis parallel to the active area width.

All product specifications and data are subject to change without notice to improve reliability, functionality, design or other. Photos and pictures are for illustration purposes only. Data are reported by design, actual lens performance may vary due to manufacturing tolerances.